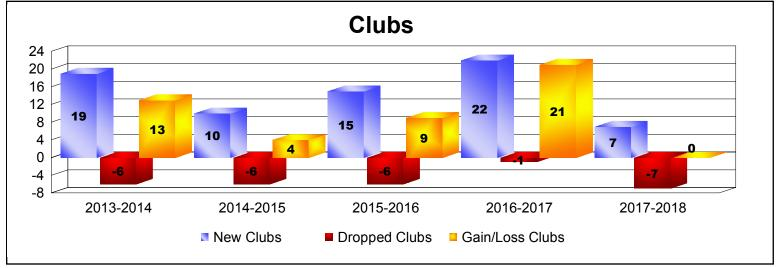
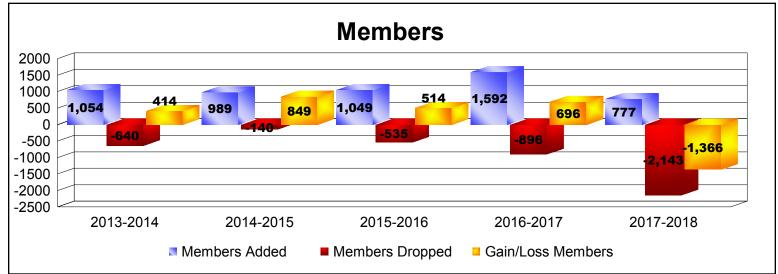
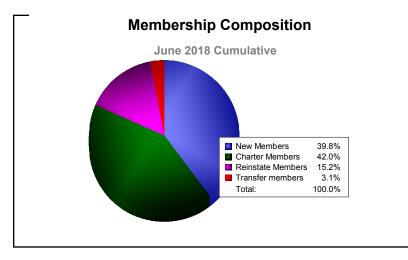
District 387

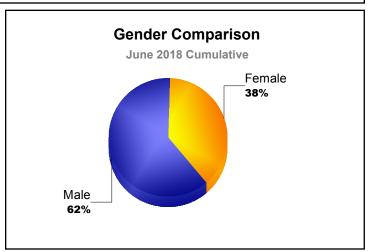
As of June 2018 Cumulative

Year	New Clubs	Dropped Clubs	Gain/ Loss Clubs	New Members	Charter Members	Reinstate Members	Transfer Members	Total Member Added	Total Members Dropped	Gain/ Loss Members
2013-2014	19	-6	13	426	556	38	34	1054	-640	414
2014-2015	10	-6	4	554	377	44	14	989	-140	849
2015-2016	15	-6	9	496	518	16	19	1049	-535	514
2016-2017	22	-1	21	724	742	91	35	1592	-896	696
2017-2018	7	-7	0	309	326	118	24	777	-2143	-1366
Average	15	-5	9	502	504	61	25	1092	-871	221









MBR0065 Page 1 of 1 8/27/2018 9:24:43AM